

CVRD 2024 – 2028 Proposed Financial Plan

CVRD Board January 23, 2024 L. Wiwcharuk





Agenda

- 1. The Environment Considerations and Budget Assumptions
- 2. Board Strategic Drivers and Priorities
- 3. 2024 -2028 Proposed Financial Plan
- 4. Tax Requisitions and Household Impacts
- 5. 2024-2028 Proposed Capital Budget
- 6. Reserves and Debt
- 7. Public Participation
- 8. Conclusion and Next steps





2024-2028 Financial Planning Process



- ✓ Debrief 2023 cycle
- ✓ Streamline process; adjust timelines
- ✓ Optimize technology
- ✓ Standardized, targeted, strategic decision making information
- ✓ Focus on strategic priorities and core services
- Dedicated meetings
- ✓ Alternative to Staff Reports





Financial Planning Aligned Board Strategic Drivers and Priorities

Strategic Drivers The Board establishes strategic drivers to guide service delivery. Those drivers are applied to the CVRD's core services. During the financial planning process, the Board approves work plans ensuring alignment to the strategic drivers. Fiscal Responsibility: Careful management of services and assets is essential to providing affordable and reliable services to citizens and businesses in the CVRD. Climate Crisis and Environmental Stewardship and Protection: The CVRD is committed to reducing our impact on the environment and accelerating our actions to adapt and respond to climate change impacts. Community Partnerships: The social fabric of our communities and the health and wellbeing of citizens depend on solid and sustainable community partnerships. Collaboration and support are ever present in quiding our service delivery. Indigenous Relations: We are committed to reconciliation and relationship building with Indigenous Peoples and specifically K'ómoks First Accessibility, Diversity, Equity, and Inclusion: The CVRD is committed to ensuring all community members have access to services and feel they belong to our regional community



<u>Strategic Plan | Comox Valley Regional District (comoxvalleyrd.ca)</u> 20231208 Warren CVRD Strategic Initiatives Update (Amended).pdf (comoxvalleyrd.ca)





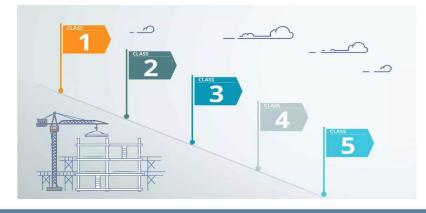
2024 Environmental Considerations and Budget

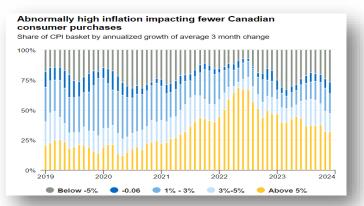
Assumptions













Cost of Debt – Assumptions 2024- 5.5% 2025-2033 –4.25%





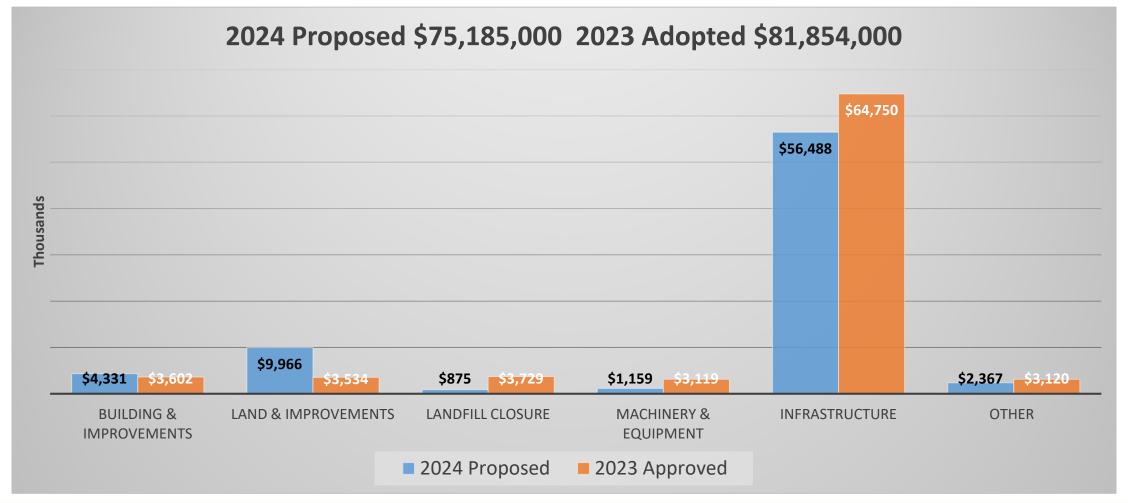
2024-2028 Proposed Financial Plan - Operating







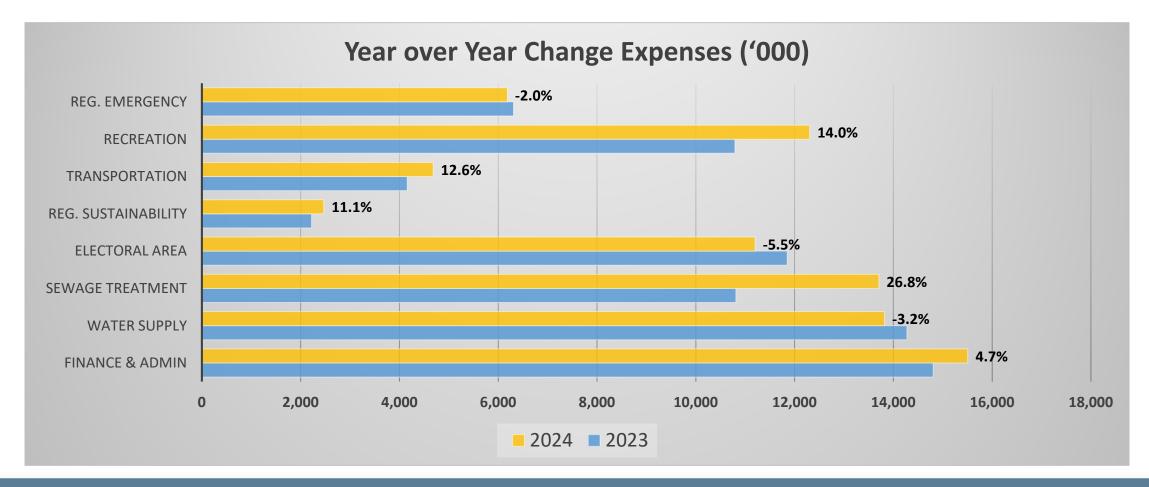
2024-2028 Proposed Financial Plan - Capital







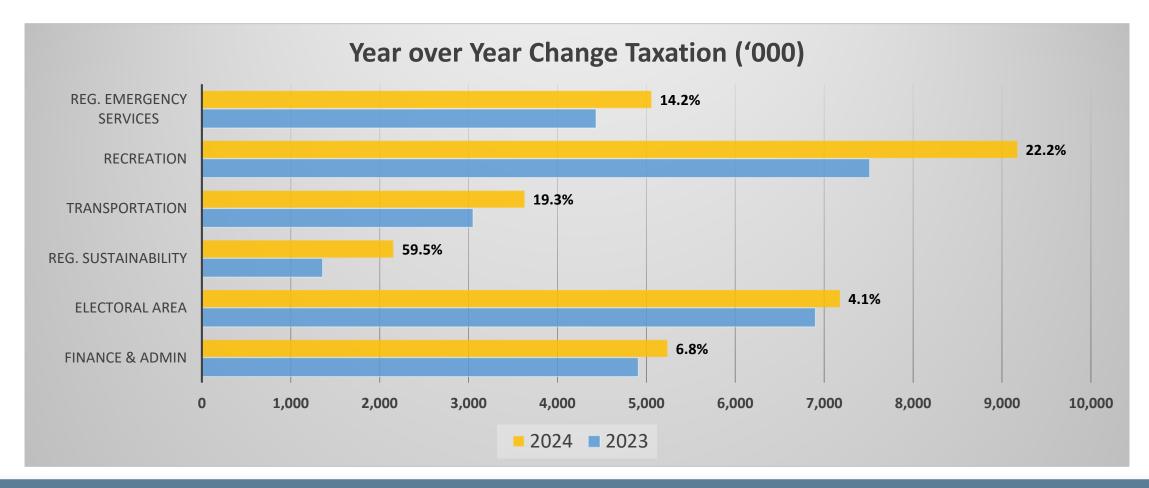
2024 Proposed Operating Budget by Core Service







2024 Proposed Operating Budget by Core Service







Core Services 2024 Proposed Tax Requisition Increases

Finance and Administration (overall net change +\$25,100)

	Increase / (Decrease)	comment
275 911 Answering Service	\$102,700	Rising cost and Next Gen 911
795 CV Airport Service	(\$309,600)	Debenture complete
630 VI Regional Library	\$250,600	As determined by VIRL





Core Services 2024 Proposed Tax Requisition Increases

Electoral Areas (overall net Change +\$287,600)

Service Name	Increase / (Decrease)	comment
285 Building Inspection	\$230,000	Staffing and technology needed to meet service requirements
500 Planning	\$100,000	Staffing and technology needed to meet service requirement
555 & 556 Denman, Hornby ED	(\$185,000)	2023 One time grants
Parks and Greenways	64,000	Funding rise to meet existing strategies
Community Facilities	\$24,000	Address asset management needs





Core Services 2024 Proposed Tax Requisition Increases

Regional Sustainability (overall net change +\$807,063)

Service Name	Increase \$/ (Decrease)	comment
450 Emergency Shelter Land Acquisition	\$651,900	Max levy per board's direction
625 Regional Parks and Trails	\$163,000	Funds for establishing new service

Transportation (overall net change +\$587,700)

Service Name	Increase / (Decrease)	comment
780 Transit Comox Valley	\$587,700	Planned service increase





Core Services 2024 Proposed Tax Requisition Increases

Recreation (overall net change +\$1,668,900)

Service Name	Increase / (Decrease)	comment
600 Recreation Grant	\$190,000	Courtenay outdoor pool needs
601 CV Track and Fields	\$793,000	New artificial turf
645 CV Recreation Complexes	\$648,000	Moving to sustainable tax rate for this significant service

Regional Emergency Services (overall net Change +\$630,300)

Service Name	Increase / (Decrease)	comment
270 CV Emergency Program	\$358,400	Offset by (\$330,468) change in service bylaw
Multiple Fire Services	\$243,500	Cost pressures and upcoming firehalls and major apparatus

2024 PB homeowner tax comparisons.xlsx (comoxvalleyrd.ca)





Core Services Water, Sewage and Waste Management Utilities

Water Services Funding Model			
Bulk Water rate	300 CV Water Supply System service: increase in from \$0.96m ³ in 2023 To \$1.00m ³		
Parcel Tax	2023 Water Rate reviews establishes incremental increases to reach sustainability.		
User Rates	2023 Water Rate reviews establishes incremental increases to reach sustainability.		

Sewage Services Funding Model			
Based on flows	Courtenay and Comox: proposed increase of \$900,000 (from \$8,100,000)		
User Rates	Utility rate used at municipal level for rate per household		

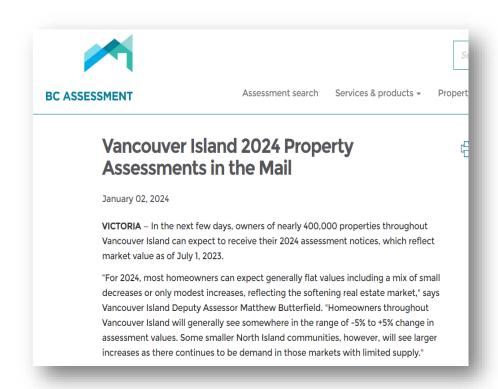
Comox Strathcona Waste Management Funding Model		
Taxation Separate tax rate on household property tax notice		
Tipping Fees Utility rate used at municipal level for rate per household or through regional district. Individual user pay at waste management centre.		







2024 Assessment Values



	2023 Typical Assessed Value as of July 1, 2022	2024 Typical Assessed Value as of July 1, 2023
Courtenay	\$746,000	\$719,000
Comox	\$822,000	\$789,000
Cumberland	\$850,000	\$788,000
Area A	\$892,000	\$865,000
Area B	\$970,000	\$966,000
Area C	\$836,000	\$819,000

Single family residential properties





What Does This Mean to Comox Valley

Households?

Municipal Partners

	2023 Typical Resident	2024 Typical Resident	Estimated Increase per year	Estimated Increase per month
Courtenay	\$466.25	\$515.38	\$49.13	\$4.09
Comox	\$489.17	\$558.23	\$69.05	\$5.75
Cumberland	\$518.93	\$545.53	\$26.60	\$2.22



Tax Rate Per \$100,000 per Participant -- 2024-2028 Proposed Financial Plan | Comox Valley Regional District (comoxvalleyrd.ca)





What Does This Mean to Comox Valley Households?

Electoral Areas

	2023 Typical Resident	2024 Typical Resident	Estimated Increase per year	Estimated Increase per month
Area A-Baynes Sound	1,171.29	1,276.65	105.37	8.78
Area A- Denman	1,633.88	1,590.22	-43.66	-3.64
Area A – Hornby	1,900.50	1,984.05	83.56	6.96
Area B	1,270.31	1,409.49	139.18	11.60
Area C	1,096.58	1,196.40	99.81	8.32



Tax Rate Per \$100,000 per Participate --2024-2028 Proposed
Financial Plan | Comox Valley Regional District (comoxvalleyrd.ca)





Related Entities Bringing Service to Comox Valley and Beyond







Significant capital completed

Tax requisition and tipping fees

Update of SWM plan

Proposed budget remains status quo

Planning for additional future facilities

Increasing operational costs

Next Generation 911



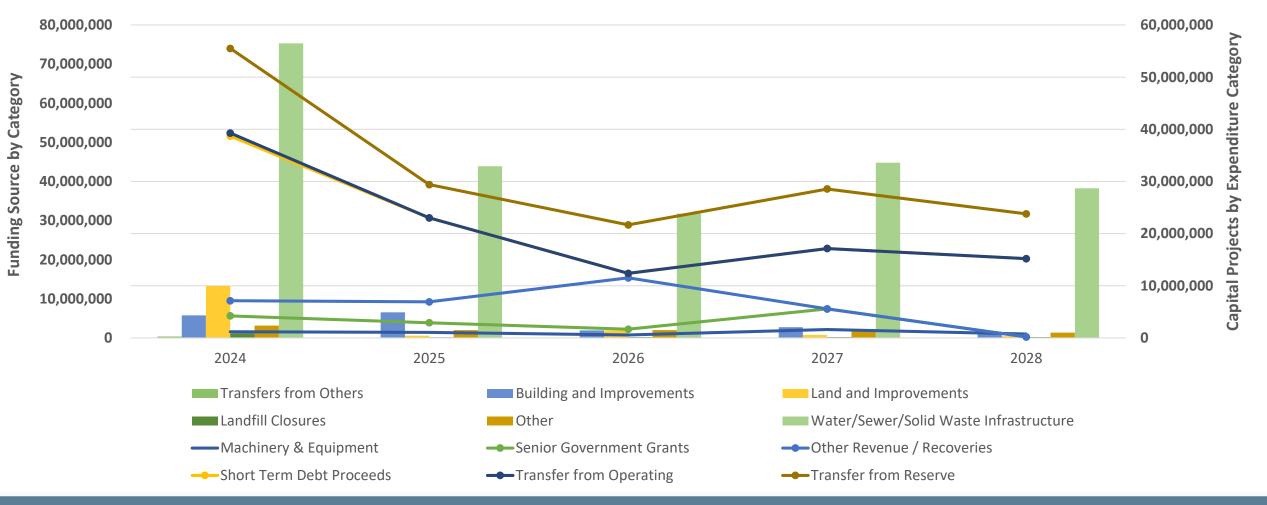
Comox Valley Regional District 2024-2033 Capital Planning







2024 - 2028 Capital Planning







2024-2028 Major Capital Projects By Core Service Five Year Capital Program \$217 MM

Electoral Areas

Service and Project Name	Projected Cost	Budget Year (s)
621 Dyke Road Park	\$1,325,000	2024
621 EA Greenway – Royston School and Lazo Road	\$1,550,000	2024
620 Shingle Spit Boat Ramp	\$515,680	2024

Regional Emergency Services

Service and Project Name	Projected Cost	Budget Year (s)
215 Denman Island Firehall	\$2,100,000	2026-2027
226 Union Bay Firehall	\$4,000,000	2025
240 Mt. Washington Firehall	\$2,500,000	2024





2024-2028 Major Capital Projects By Core Service

Sewage Treatment

Service and Project Name	Projected Cost	Budget Year (s)
335 Sewer Conveyance upgrades	\$85,587,116	2024-2027
335 CVWPCC Phase I upgrades	\$46,000,000	2027-2028

Water Supply

Service and Project Name	Projected Cost	Budget Year (s)
300 Water South Services Extension	\$19,681.700	2025-2027
305 Annual Capital Projects - various	\$2,475,000	2024-2026
308 Union Bay Water Treatment Plant (Phase II)	\$4,000,000	2024-2026
310 Graham Lake Water Treatment Plan	\$3,846,743	2024-2027
312 Royston Water Conversion	\$2,000,000	2024





2024-2028 Major Capital Projects By Core Service

Recreation

Service and Project Name	Projected Cost	Budget Year (s)
601 New Turf Field	\$5,718,000	2024
645 Recreation Complexes Annual Capital Projects - various	\$3,364,300	2024-2028
660 Comox Exhibition Grounds Annual Capital Projects - various	\$762,000	2024-2028

Additional Projects at Conceptual Stage and/or not currently in an Established Service

outh Sewer Ro	Royston Trail	Courtenay Comox Connector
---------------	---------------	----------------------------------





2024-2028 Reserves

Reserve Transactions (Projected) - Comox Valley Regional District All Services 2024 - 2028 Proposed Financial Plan

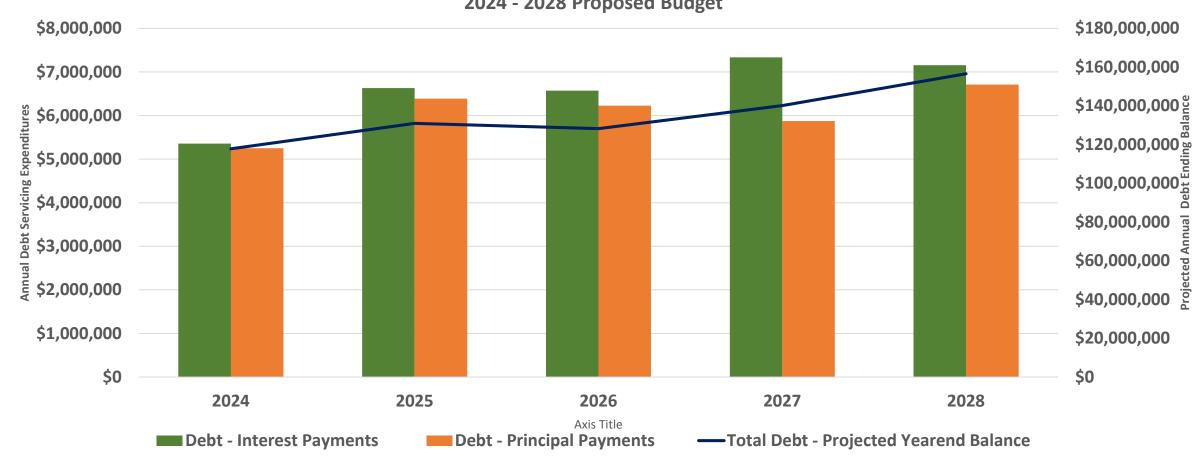






2024-2028 Debt

Debt Servicing and Year end Balances (Projected) - All Services 2024 - 2028 Proposed Budget







Comox Valley Regional District 2024-2028 Financial Plan Public Participation







New Ways to Get Involved

- 1. CVRD Engage Site!
- Learn more about core services and see what's new for the 2024 proposed budget
- 3. Ask and Question! Get an Answer! See what everyone else is taking about.
- 4. Learn how the CVRD prepares a budget.
- 5. Find out how tax requisitions will change
- 6. Pending Tax Calculator find out how the budget will affect your budget

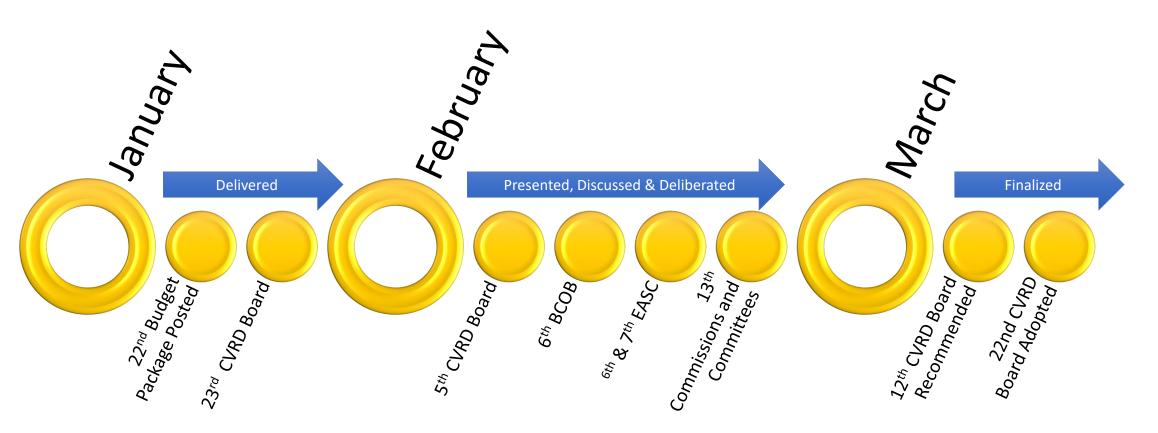


presented to boards, committees & commissions for review & feedback.






Conclusion and Next Steps

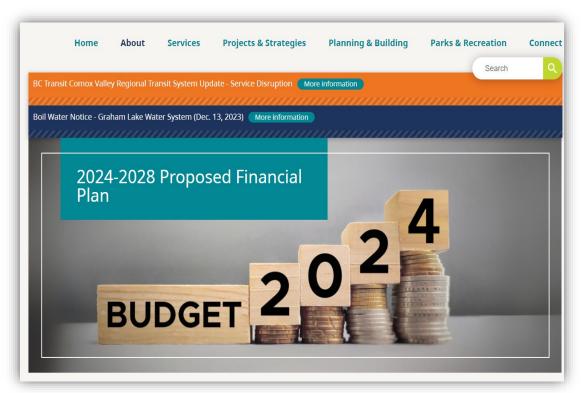






Agendas, Budget Package and Supporting Material





2024-2028 Proposed Financial Plan | Comox Valley Regional District (comoxvalleyrd.ca)





Key Take Aways

- ✓ Full Proposed Budget Package Published
- ✓ Two Week Period for Review of Material
- ✓ Clarification Questions encouraged
- ✓ Dedicated Meetings for Budget Presentation and Deliberation
- ✓ Agenda for Budget Meetings will include quick link
- ✓ Assistance is available

